## **Supplement Chap. 115** - 1



**RT-48** 

(Incorporating BS-48 battery and HG-48 hand generator)

Country of origin: USA

Correction to the 'Type 1-4' section in the 'Eastern Germany' Chapter of WftW Volume 4:

- The 'Type 4' is now identified as 'RT-48'.

### DATA SUMMARY

Organisation: Central Intelligence Agency.

Design/Manufacturer: CIA OC Laboratory, USA.

Year of Introduction: Estimated about 1962.

Purpose: Low power agents short wave transmitter.

Transmitter:

Circuit features: Crystal oscillator, doubler/driver, RF

output amplifier. CW only.

Frequency coverage: 4-16MHz covered in two ranges. RF power output: Estimated 5-10W depending on the

rrequericy.

Power Supply: 24V DC derived from BS-48.

Size (mm): Height 20, length 92, width 77. (Same sizes for

RT-48 and BS-48).

**Accessories:** Battery unit BS-48, handgenerator HG-48, AC mains cable, aerials, high speed keyer, Morse key, crystals.

# BS-48 SER 117 TUNE PWR XTAL ANT GND RT-48 SER 143 4-8 SER 143 4-


General view of a RT-48 agents transmitter with associated BS-48 battery unit.

### REMARKS

The RT-48 was a miniature crystal controlled and fully transistorised agents transmitter, covering the frequency range of 4-16 MHz in two bands. The transmitter was developed for high speed or manual CW Morse operation. Power was derived from a 24V battery unit BS-48 which contained two rows of 10 Nicad cells. The batteries were normally charged from mains power by a built-in charger. A HG-48 hand generator could be issued to charge the batteries when mains power was not available.



Battery BS-48 with cover opened showing two rows of NiCad cells. When not in use the power cable was stowed into a round compartment on the left.




Pictured left is probably a trial production version of the RT-48. It is missing the tune and battery test buttons. The power socket was positioned left of the keyer socket and the dial calibration engraving was different.

### References:

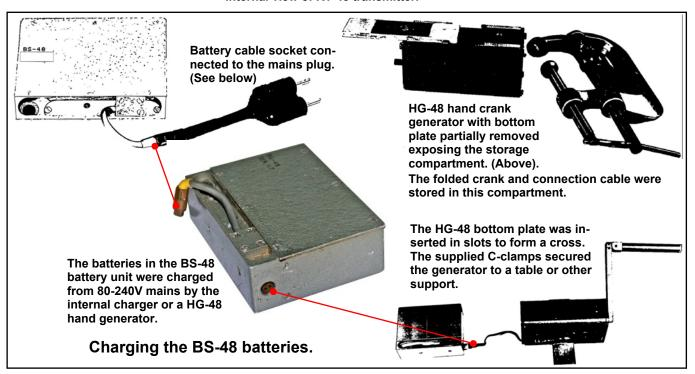
- Colour photographs and additional information was kindly provided by Jan Lexa, Czech Republic.
- User manual for RT-48 and BS-48 Battery, CIA, n.d.
- User manual for HG-48 Handgenerator, CIA, n.d.

© This WftW Volume 4 Amendment is a download from www.wftw.nl. It may be freely copied and distributed, but only in the current form.


# **Supplement Chap. 115** - 2



Internal view of RT-48 transmitter.



© This WftW Volume 4 Amendment is a download from www.wftw.nl. It may be freely copied and distributed, but only in the current form.



© This WftW Volume 4 Amendment is a download from www.wftw.nl. It may be freely copied and distributed, but only in the current form.